

REVISIONS

REVISIONS								
	REV.	DESCRIPTION	DATE	APPROVED	ECR No.			
	-	SEE SHEET 1	-	-	-			

HARDWARE CALLOUT FOR SHOP USE ONLY

HARDWARE LIST - MADISON STEEL										
ITEM	QTY	PART NO	DESCRIPTION	WHERE USED						
34	1	82-0095-45	SCREW, PAN HEAD, 1/4-20 X 2"	HV CONNECT						
35	1		NUT, HEX, BRASS, 1/4	HV CONNECT						
36	1	82-0470-26	WASHER, BRASS, 1/4	HV CONNECT						
37	4	82-0077-11	NUT, HEX, 3/8-16	PUMP BRACKET TO FRAME						
38	2	82-0637-100	SCREW, HEX HEAD, 3/8-16 X 2 1/2"	PUMP BRACKET TO FRAME						
39	4	82-0637-48	SCREW, HEX HEAD, 1/4-20 X 2"	REGULATOR BRACKETS TO FRAME						
40	4	82-0077-09	NUT, HEX, 1/4-20	REGULATOR BRACKETS TO FRAME						
41	2	82-0637-75	SCREW, HEX HEAD, 3/8-16 X 1 1/2"	LOCATOR BRACKET TO PLATE						

SHOP NOTES

- 1. ASSEMBLE TABLE & FRAME
- 2. DO NOT LOCATE DRUM STOP (ITEM #20). ASSEMBLE REQUIRED HARDWARE WITH DRUM STOP.
- 3. LOCATE PUMP & REGULATOR BY DRILLING HOLES IN TUBE STEEL.
- 4. LOCATE GROUND & HV LUGS BY DRILLING HOLES IN APPROX LOCATIONS.

ITEM QTY PART NO DESCRIPTION 668-000-475 ISOLATION TABLE, 55 GAL, C/W AIR CYLINDER ELEVATOR OPTION 668-900-201 AGITATOR, 55 GALLON, M3R, C/W ELEVATOR, COVER 668-900-201 AGITATOR, 55 GALLON, M3R, C/W ELEVATOR, COVER
668-796-102 PUMP, 16-120 FT, W/M, C/W PUMP AIR REG, FILTER, 55 GAL ROD, FILTER
155-271-755 REGULATOR, FLUID, AIRMIX, PILOTED 10-120 BAR
155-484-010 BRACKET, FLUID REGULATOR, W/ SCREWS
055-729-518 REDUCER,3/8 NPT X 1/4 NPT, SS, MXM
055-729-513 TEE, 1/4 NPT SS
055-729-512 GAUGE, LIQUID, SS, 0-2000 PSI, 1/4 NPT(M)
668-000-080 ELBOW, STREET, 3/8 NPT, SS, 304, 150 PSI 1 050-271-501 HEX NUT, M26 X 125 TUBE NUT
1 055-192-202 FITTING, STEM, 1/2 NPTM 26/125 NUT S/S
1 668-000-180 FITTING, CROSS, 1/2 NPT(F), SS
1 668-668-490 NIPPLE, PIPE, 1/2" NPT, 12" LG
1 82-2950-00 VALVE, BALL, 3-WAY, 1/2 NPT(F), SS, L FLOW
3 050-102-437 FITTING, HEX, M26 X 125 X 1/2 NPT
2 905-210-202 BUSHING, REDUCER, 1/2 X 1/4 NPT, SS
2 669-420-011 VALVE, BALL, S/S, 3/8 NPTF
2 050-102-436 NIPPLE, M/M, 3/8 BSP X M18/125 THDS
4 905-210-602 FITTING, ELBOW, S/S, 1/4 NPTM X #5JIC
1 62-2369-00 DRUM LOCATOR, 55 GAL
2 82-1100-14 ELBOW, 1/4NPTX1/4 OD TUBE (PUSH ON)
1 62-2279-00 ROD, DRAIN, S/S, 5 GAL, 18 X 125, 6 FT HOSE
1 82-1100-16 ELBOW, 1/8NPT(M) X 5/16"OD TUBE 050-271-501 HEX NUT, M26 X 125 TUBE NUT 668-000-476 KIT, POWER SUPPLY, HV, FOR ISOLATION TABLE 25 1 668-000-181 NIPPLE, S/S, M/M W/ CHAMFER, 1/2 NPT
26 1 85-0140-18 ELBOW, 1/2 NPT(F), STEEL
27 4 905-063-305 FITTING, HOSE, #5 JIC(F) X 1/4"
28 6FT 668-668-397 HOSE, FLUID, 1/4ID, 3000PSI
29 4 905-210-503 FITTING, HEX 3/8 NPT(M) X #5 JIC(M), SS 82-3857-02 ADAPTOR, 3/8NPTM X 3/8 BSPP (M), 316SS

EXEL N.A., INC. 45001 5 MILE RD. PLYMOUTH, MI 48170 Kremlin Rexson $| \bigoplus \subset |$ CONFIDENTIAL **ISOLATION TABLE ASSY** C. STEVENS 3/26/2009 THIS DOCUMENT IS THE SOLE 16-120 FLOMAX W/ ELEVATOR PROPERTY OF EXEL N.A., INC., HECKED / ENGINEERED AND SHOULD NOT BE COPIED J. LYNAM 4/6/2009 PHOTOGRAPHED, OR OTHERWISE 668-000-459 C 1:8 REPRODUCED WITHOUT THE EXPRESSED WRITTEN AUTHOR-4/6/2009 SHEET SIZE B IZATION OF EXEL N.A., INC. D. CARR SHEET 2 OF 7

ITEM #23 CONNECTED TO AIR CYLINDER —

ITEM #24 NOT SHOWN IN DRAWING-

ITEM #28 USED FROM FLUID OUTLET OF PUMP TO FLUID REGS CUT TO LENGTH -

Α

·

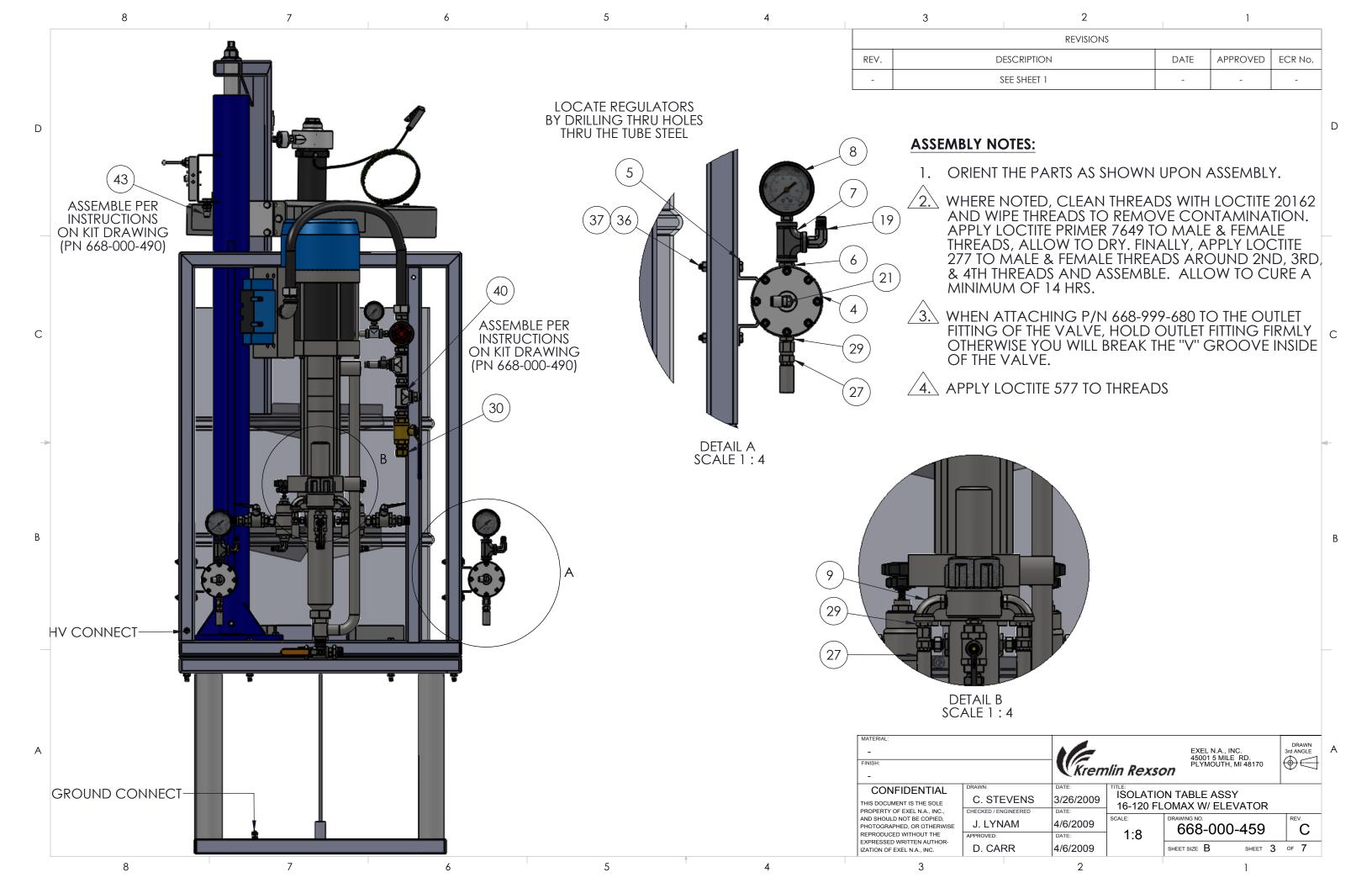
.

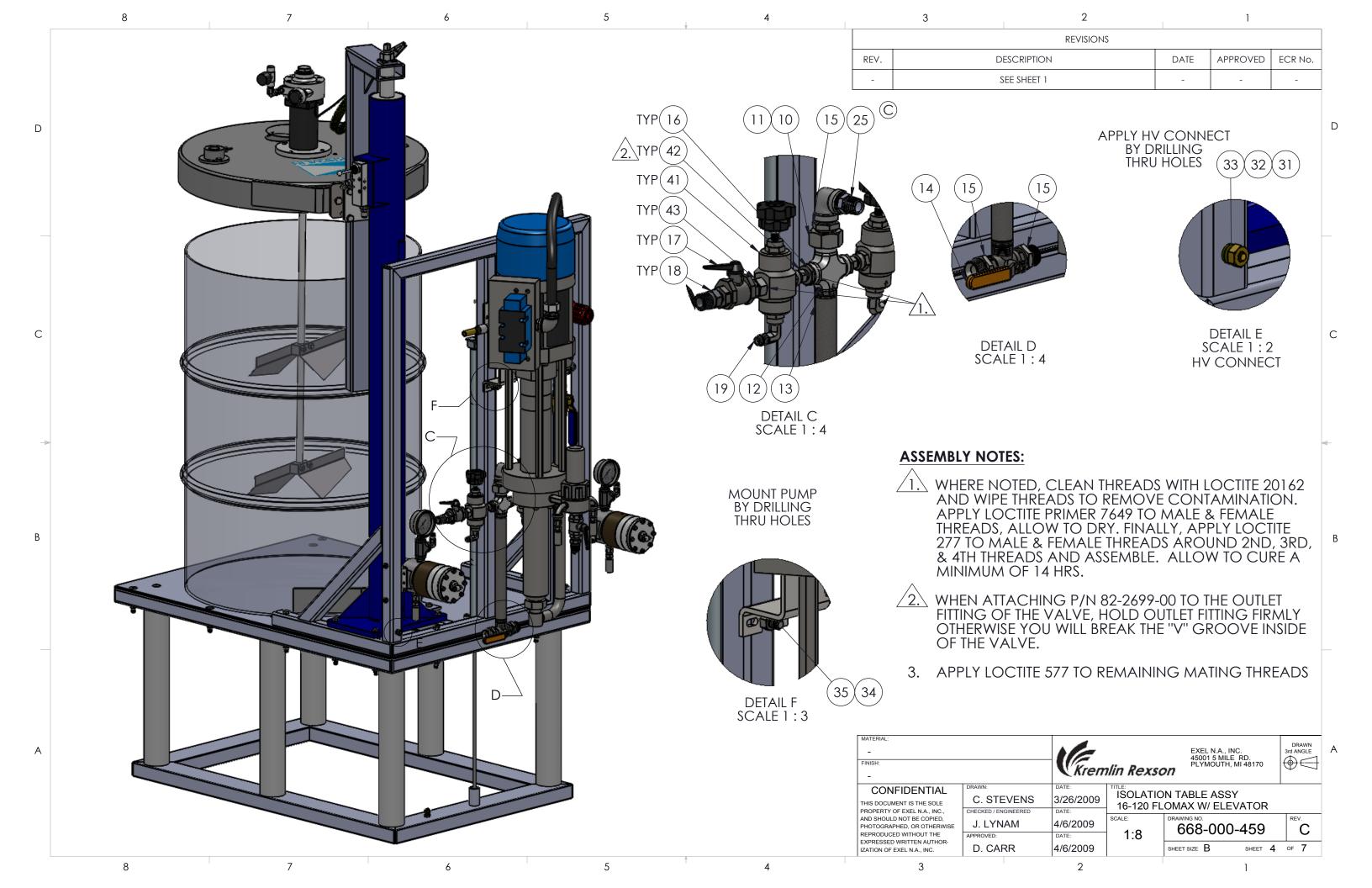
5

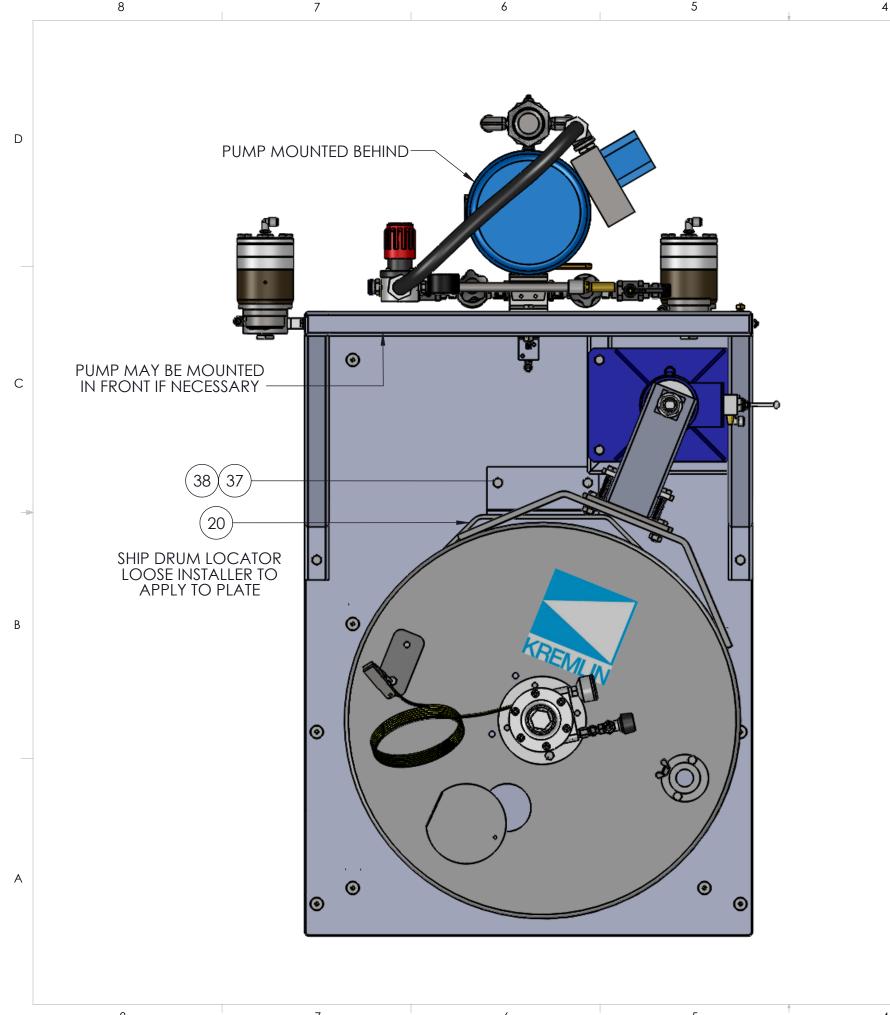
4

3

2







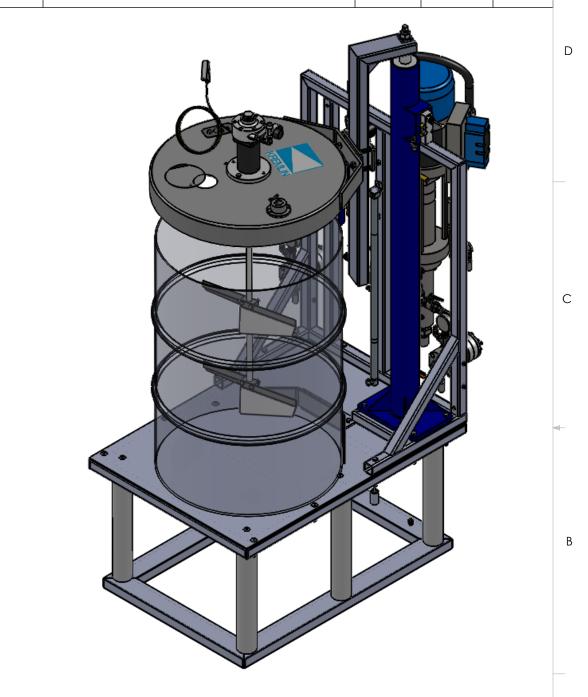
REVISIONS

REV. DESCRIPTION DATE APPROVED ECR No.

SEE SHEET 1 - - -

3

2



MATERIAL: - FINISH: -	EXEL N.A., INC. 45001 5 MILE RD. PLYMOUTH, MI 48170		DRAWN 3rd ANGLE		
CONFIDENTIAL THIS DOCUMENT IS THE SOLE PROPERTY OF EXEL N.A., INC.,	C. STEVENS	3/26/2009	ISOLATIO 16-120 FL		
AND SHOULD NOT BE COPIED, PHOTOGRAPHED, OR OTHERWISE REPRODUCED WITHOUT THE	J. LYNAM APPROVED:	4/6/2009 DATE:	SCALE:	DRAWING NO. 668-000-459	C REV.
EXPRESSED WRITTEN AUTHOR- IZATION OF EXEL N.A., INC.	D. CARR	4/6/2009		SHEET SIZE B SHEET 5	of 7

/ 6 5 4 3 2

